#### Prüfinstitut Hoch

Lerchenwea 1 D-97650 Fladungen

Tel.: int - 49 - 9778-7480-200 hoch.fladungen@t-online.de

www.reaction-to-fire.de



Test laboratory for the fire behavior of building materials, Dipl.-Ing. (FH) Andreas Hoch Testing, supervising and certifying body, authorized by the building supervision authority

# TEST REPORT PZ-Hoch-181147-4

for the proof of Fire behavior according to DIN 4102, part 1 and part 14

Translation of the German test report - no guarantee for translation of technical terms

company

DATAPLOT GmbH

Gutenbergstraße 15

D-24558 Henstedt-Ulzburg

description of samples directly printable floor foil

name of the material

"EMBLEM Walk on Sign II-WOS2"

sampling

by the company

content of request

Proof of flammability to classify building materials to class **B1** "schwerentflammbar" according to DIN 4102, part 1 and part 14

validity of test report

30.10.2023

result

The tested self-adhesive film applied to massive mineral substrates (density ≥ 1,350 kg / m³) meets the requirements of building material class B1 for fire-resistant floor coverings according to DIN 4102,

Part 1 (May 1998) and Part 14 (May 1990).

This test report includes 4 pages and 7 enclosures.

Remark: If the above mentioned building material is not used as product according to MBO § 2, Abs. 9, Ziffer1, there is no need for a general building supervisory test report.

This test report is not valid if the examined building material is used as product in the meaning of state building prescriptions (MBO § 17, Abs. 3).

This test report does not replace an eventually necessary proof of applicability concerning building supervisory or building laws in the meaning of state building prescriptions. This has to be verified by:

- "allgemeine bauaufsichtliche Zulassung" (general building inspectorate approval ) or by "allgemeines bauaufsichtliches Prüfzeugnis" (general building inspectorate certificate) or by
- "Zustimmung im Einzelfall" (exceptional approval)

This test report can underlie building supervisory procedures

- for regular building products for the prescribed proofs of conformity
  - for non-regular building products for the needed proofs of applicability.

This test report must not be published and copied without preceding agreement of the test laboratory and if agreed, only during validity and unchanged concerning appearance and contents.





## 1. Description of test material in condition as delivered

PN 28177: "EMBLEM Walk on Sign II-WOS2" - white

Self-adhesive pvc foil in white

top: smooth, white underside: adhesive layer

characteristic values determined by the test laboratory:

thickness (without protective film) ≈ 0,12 mm area weight ≈ 0,15 kg/m²

PN 28178: "EMBLEM Walk on Sign II-WOS2" - blue

Self-adhesive pvc foil in blue

top: smooth, blue underside: adhesive layer

<u>characteristic values determined by the test laboratory:</u> thickness (without protective film) ≈ 0,13 mm

area weight ≈ 0,15 kg/m²

PN 28179: "EMBLEM Walk on Sign II-WOS2" – light green

Self-adhesive pvc foil in light green

top: smooth, light green underside: adhesive layer

characteristic values determined by the test laboratory:
thickness (without protective film) ≈ 0,13 mm
area weight ≈ 0,15 kg/m²

PN 28180: "EMBLEM Walk on Sign II-WOS2" - red

Self-adhesive pvc foil in light green

top: smooth, red underside: adhesive layer

characteristic values determined by the test laboratory:
thickness (without protective film) ≈ 0,14 mm
area weight ≈ 0,15 kg/m²

#### 1.1 Structure of the test specimen according to the client:

designation	Thickness in mm
fiber cement board"Eterplan" (PN 13676)	6,4
"EMBLEM Walk on Sign II-WOS2" color: white, blue, light green, red	0,24 -0,27
total thickness	6,64 - 6,67

The testing laboratory is not provided with further details concerning composition of the tested building materials. Samples are deposited.

#### 2. Preparation of samples

The supplied self-adhesive film was applied to the fiber-cement board by a member of the test institute (Hoch-PN13676, 6 mm, 1950 kg / m³).

The samples were kept in climate chamber 23/50 until they reached constant weight.

## 3. conducted tests

## tests to determine the representative average values

test #	sample ID	designation
FL_1730-1	PN 28178	EMBLEM Walk on Sign II-WOS2 - blue
FL_1730-2	PN 28178	EMBLEM Walk on Sign II-WOS2 - blue

## further attempts

test #	sample ID	designation
FL_1729	PN 28177	EMBLEM Walk on Sign II-WOS2 - white
FL_1731	PN 28179	EMBLEM Walk on Sign II-WOS2 - light green
FL_1732	PN 28180	EMBLEM Walk on Sign II-WOS2 - red

4. Inspection date

KW 43 and 44 in 2018

5. Result The test has been examined according to DIN 4102-14 (May 1998)

tests to determine the average values

test number FL-#1730	sample 1	sample 2	sample	average
sample-no:	PN 28178	PN 28178		
date of test	25.10.2018	29.10.2018		
max. burning distance [cm]	2	3		3
self extinguishing [min:sek]	12:41	12:37		
end of test [min:sek]	30:00	30:00		
associated radiation intensity I [W/cm²]	1,1	1,1		1,1
max. smoke density [%]	1,6	1,7		
Area integral smoke development [%min]	25,8	27,9		26,9

-- no data -/- no occurrence



#### further attempts

test number	FL-1729	FL-1731	FL-1732	
sample-no:	PN 28177	PN 28179	PN 28180	
date of test	2	25.10.2018		
max. burning distance [cm]	2	2	2	
self extinguishing [min:sek]	12:36	12:23	12:29	
end of test [min:sek]	30:00 min	30:00 min	30:00 min	
associated radiation intensity  I [W/cm²]	1,1	1,1	1,1	
max. smoke density [%]	1,5	1,8	1,8	
area integral smoke development [%min]	21,1	30,5	32,2	

<sup>--</sup> no data -/- no occurrence

According to DIN 4102, part 1, "schwerentflammbare" (hardly flammable) building materials must meet the requirements of class B2. Pursuant to additional tests in the ignitability apparatus this can be determined (appendix 6).

#### 6. Explanations concerning the testing procedure

- none

#### 7. Special remarks

- This report is only valid for the material as described under paragraph 1. In combination with other materials or with additional coatings or grounds etc. the burning behaviour may differ.
- This test report is not valid for the exposure to outdoor climate conditions.
- This test report is not valid, as soon as the fabric is used as a building product in the sense of the "Landesbauordnungen" (state building requirements, MBO § 17, par. 3).
- This test report is no substitute for a General Building Inspectorate Certificate.
- In General Building Inspectorates procedures this test report can be based for
  - regular building materials for the required proof of accordance
  - for not regular building materials for the required proof of applicability
- The explanations in DIN 4102-1, Annex D, in particular for third-party monitoring, are to be particularly observed.

#### 8. Validity

This test report is valid until the mentioned date on page 1. The test report becomes invalid in case the standards on which the tests are based are changed.


Fladungen, 17.05.2018

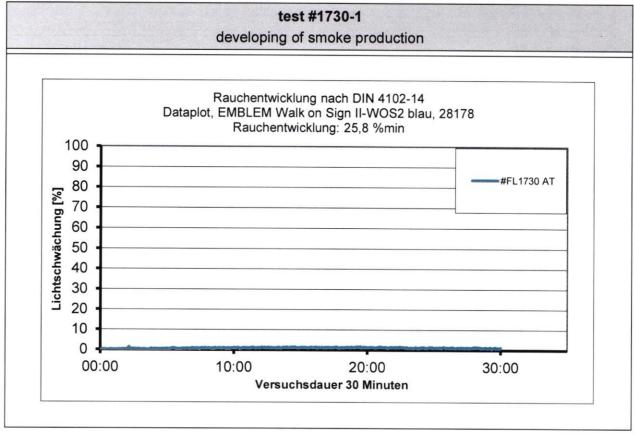
clerk in charge:


(Silke Biendara)

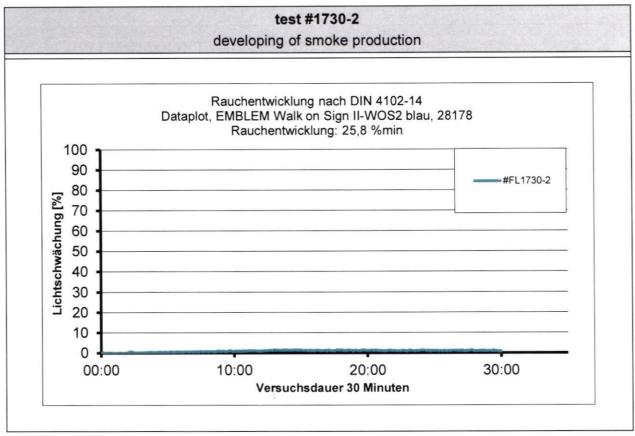
Head of the test laboratory:


(Dipl.-Ing.(FH) Andreas Hoch)

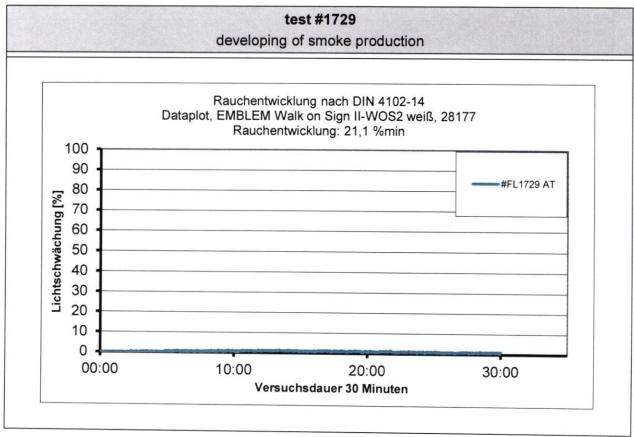




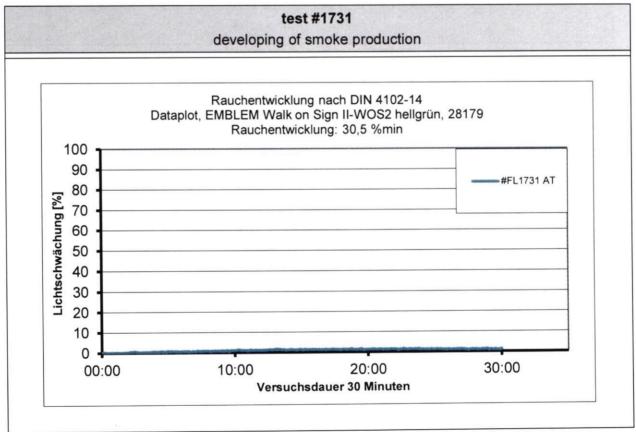





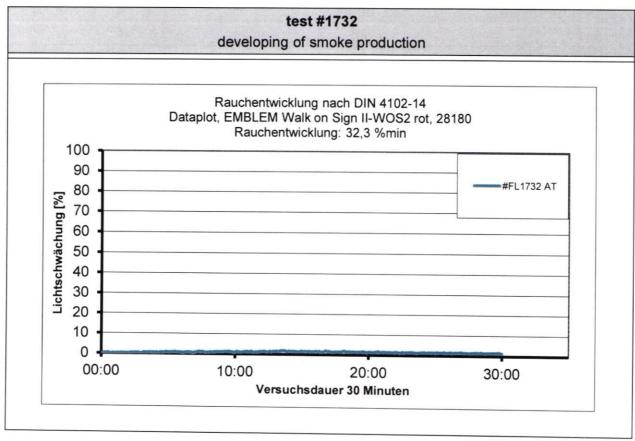












## Test for normal flammability

## classifying B2 according to DIN 4102

1. Description of test material in condition as delivered look at page 2

### 2. Preparation of samples

From the material, samples were cut out for the edge and surface test.

The supplied self-adhesive film was applied to the fiber-cement board by a member of the test institute (Hoch-PN13676, 6 mm, 1950 kg / m³).

The samples were kept in a climate 23/50 until they reached constant weight.

- 3. Arrangement of samples freely suspended sample arrangement
- 4. Date of test

KW 43 and 44 in 2018

#### 5. Versuchsergebnisse:

PN 28178		edge-test surface-test											
samples no.		1	2	3	4	5	-	1	2	3	4	5	_
ignition <sup>1)</sup>		1	1	-	-	-	-	10	-/-	-/-	-/-	-/-	_
reaching the mark of measurement <sup>1)2)</sup>	[s]	-/-	-/-	-	-	_	-	-/-	-/-	-/-	-/-	-/-	-
max. flame height	[cm]	3	3	-	-	_	_	3	3	3	3	2	-
time <sup>1)2)</sup>	[s]	3	4	_	_	-	-	-/-	-/-	-/-	-/-	-/-	-
self-extinguishing of the flames <sup>1)</sup>	[s]	15	15	-	_	-	-	-/-	-/-	-/-	-/-	-/-	-
Flames were extinguished after1)	[s]	-/-	-/-	_	_	-	_	-/-	-/-	-/-	-/-	-/-	-
smoke development (visual)		light							Vi	lig	ht		
dropping of burning material during 20	[s]	-/-	-/-	-	-	_	_	-/-	-/-	-/-	-/-	-/-	_
Appearance after the test:		Sligh	t disc	olorat	tion in	the b	ourne	r area	١.				

<sup>1)</sup> time mentioned from the beginning of the test

<sup>--</sup> no information

PN 28177		edge-test surface-test											
samples no.		1	2	3	4	5	-	1	2	3	4	5	_
ignition <sup>1)</sup>		1	1	_	-	-	_	-/-	-/-	_	_	-	-
reaching the mark of measurement <sup>1)2)</sup>	[s]	-/-	-/-	-	-	_	_	-/-	-/-	-	_	-	-
max. flame height	[cm]	3	3	-	1.—	_	-	2	2	-	-	-	-
time <sup>1)2)</sup>	[s]	3	4	_	_	-	_	-/-	-/-	-	-	-	-
self-extinguishing of the flames <sup>1)</sup>	[s]	15	15	_	-	_	-	-/-	-/-	_	-	-	_
Flames were extinguished after <sup>1)</sup>	[s]	-/-	-/-	_		-	-	-/-	-/-	-	-	-	-
smoke development (visual)				lig	ght					very	/ ligh	ıt	
dropping of burning material during 20	[s]	-/-	-/-	_	_	_	_	-/-	-/-	-	-	-	_
Appearance after the test:		Sligh	t disc	olora	tion in	the t	ourne	rarea	١.				
1) time mentioned from the beginning of the test	2) durin	a 20 S	90	-1	no an	pearar	nce		no info	ormati	on		

<sup>1)</sup> time mentioned from the beginning of the test

<sup>2)</sup> during 20 Sec -/- no appearance

<sup>2)</sup> during 20 Sec

<sup>-/-</sup> no appearance

PN 28179			•	edge	e-tes	t	surface-test							
samples no.		1	2	3	4	5	-	1	2	3	4	5	_	
ignition <sup>1)</sup>		1	1	_	_	_	-	1	10	_	_	1-1	_	
reaching the mark of measurement <sup>1)2)</sup>	[s]	-/-	-/-	_	_	_	_	-/-	-/-	_	_	_	_	
max. flame height	[cm]	3	3	_	_	-	-	2	3	_	-	s <del>-</del>	_	
time <sup>1)2)</sup>	[s]	2	2	_	_	_	_	-/-	12	_	-	_	_	
self-extinguishing of the flames <sup>1)</sup>	[s]	15	15	_	_	-	-	-/-	15	_	_	_	_	
Flames were extinguished after1)	[s]	-/-	-/-		_	-	-	-/-	-/-	_	_	_	_	
smoke development (visual)				lig	ht					very	ligh	t		
dropping of burning material during 20	[s]	-/-	-/-	_	_	_	_	-/-	-/-	_	_	_	_	
Appearance after the test:		Slight discoloration in the burner area.												

1) time mentioned from the beginning of the test 2) during 20 Sec -/- no	o appearance no information
--	-----------------------------

PN 28180	edge-test							surface-test						
samples no.		1	2	3	4	5	_	1	2	3	4	5	_	
ignition <sup>1)</sup>		1	1	_	_	_	_	-/-	-/-	_	_	_	_	
reaching the mark of measurement <sup>1)2)</sup>	[s]	-/-	-/-	_	-	_	-	-/-	-/-	_	_	_		
max. flame height	[cm]	3	3	_	_	_	_	2	2	_	_	_	_	
time <sup>1)2)</sup>	[s]	2	2	_	-	-	-	-/-	-/-	_	_	_	_	
self-extinguishing of the flames <sup>1)</sup>	[s]	15	15	20 <del></del> 70	_	-	_	-/-	-/-	_	_	_	_	
Flames were extinguished after1)	[s]	-/-	-/-	_	_	_	-	-/-	-/-	-	_	_	_	
smoke development (visual)				lig	ht			light						
dropping of burning material during 20	[s]	-/-	-/-	_	-	_	_	-/-	-/-	_	_	_	_	
Appearance after the test:		Slight discoloration in the burner area.												
1) time mentioned from the beginning of the test	t <sup>2)</sup> durin					pearan			no info	rmatic	n			

## 6. Remarks and explanations to the testing procedure - none

## 7. Opinion concerning the dropping of burning material

The tested material is considered to be non-burning dripping / sloping